

April 27, 2023

То	То
The Corporate Relations Department BSE Limited Phiroz Jeejeebhoy Towers, 25 th Floor, Dalal Street Mumbai – 400001	The Listing Department National Stock Exchange of India Limited Exchange Plaza, Bandra Kurla Complex, Bandra (East) Mumbai – 400 051
Code: 540222	Code: LAURUSLABS

Dear Sirs,

Sub: Investors/Analysts Presentation

Please find enclosed the presentation to the Investors/Analysts on the Standalone and Consolidated Financial Results of the Company for the Quarter and year ended March 31, 2023, for the Investors/Analysts call scheduled on April 27, 2023, which was already intimated on April 21, 2023.

The presentation is also being uploaded on the website of the Company <u>www.lauruslabs.com</u>.

Please take the information on record.

Thanking you,

Yours sincerely, For Laurus Labs Limited

G. Venkateswar Reddy Company Secretary & Compliance Officer

Encl: As above

Registered Office: Laurus Enclave, Plot Office 01, E. Bonangi Village, Parawada Mandal, Anakapalli District - 531021, Andhra Pradesh, India. CIN : L24239AP2005PLC047518, T +91 891 682 1101, 1102, F +91 891 682 1103, E info@lauruslabs.com, W lauruslabs.com







Full-Year 2023

Financial Results and Business Update

April 27, 2023



Safe Harbor Statement

This presentation contains statements that constitute "forward looking statements" including and without limitation, statements relating to the implementation of strategic initiatives, and other statements relating to our future business developments and economic performance. While these forward looking statements represent our judgment and future expectations concerning the development of our business, such statements reflect various assumptions concerning future developments and a number of risks, uncertainties and other important factors that could cause actual developments and results to differ materially from our expectations.

These factors include, but not limited to: 1) Change in the General market and macro-economic conditions for key global markets where we operate, 2) Governmental and regulatory trends, 3) Allocations of funds by the Governments in our key global markets, 4) Successful implementation of our strategy, R&D efforts, growth & expansion plans and technological changes, 5) Movements in currency exchange and interest rates, 6) Increase in the competitive pressures and Technological developments, 7) Changes in the financial conditions of third parties dealing with us, 8) Changes in laws and regulations that apply to our customers, suppliers and Pharmaceutical industry.

Should one or more of these risks or uncertainties materialize, or should underlying assumptions prove incorrect, actual results, performance or achievements of Laurus Labs Limited may vary materially from those described in the relevant forward-looking statements

The information contained in this presentation is current, and if not stated otherwise, made as of the date of this presentation. The Company undertakes no obligation to update or revise any information in this presentation as a result of new information, future events or otherwise.

This presentation is strictly confidential and may not be copied or disseminated, reproduced, re-circulated, re-distributed, published or advertised in any media, website or otherwise, in whole or in part, and in any manner or for any purpose without written approval from Laurus Labs Limited. Any unauthorized use, disclosure or public dissemination of information contained herein is prohibited.

This presentation is for information purpose only and is not a prospectus, a statement in lieu of a prospectus, an offering circular, an advertisement or an offer document under the Companies Act, 2013, as amended, or the rules made thereunder, the Securities and Exchange Board of India (Issue of Capital and Disclosure Requirements) Regulations, 2018, as amended, or any other applicable law in India.

By accessing this presentation, you accept that this disclaimer and any claims arising out of the use of the information from this presentation shall be governed by the laws of India and only the courts in Telangana, India, and no other courts, shall have jurisdiction over the same.

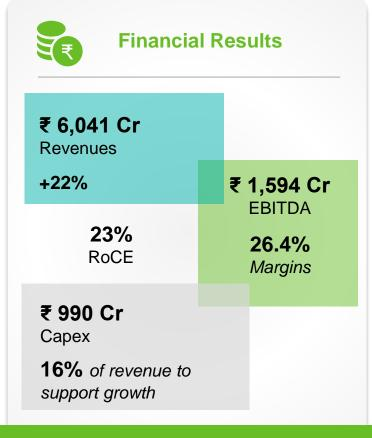


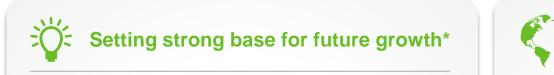
Agenda

- **1** Full Year 2023 Corporate Overview
- **2** Financial Overview
- **3** Business Review & Strategy
- 4 Outlook



Successful FY 2023 confirms robust business model





- Successful execution of large purchase order with Big Pharma
- Won new projects from few big pharma. LL's visibility enhanced to win more business from global clients
- Dedicated \$100mn+ investment in CDMO
- CDMO R&D & Animal Health API facilities on track
- +28% Capacity expansion in small molecules to 7.5 mn Lts
- CMO project Pipeline increased & Started new Sterile lab
- 6,500+ employees, incl. 2300+ scientific team (R&D/Quality)
- Invest up to 10% of profits on disruptive technologies.
 - ImmunoACT initiated Ph-II/III for CD19 CAR-T candidate.
 Established first state-of-art GMP CAR-T cell therapy facility in Navi-Mumbai
 - Implementation of enzymes and Bio-catalysis platform.
 Progressed on Continuous flow technology, SMB, ODFs etc.

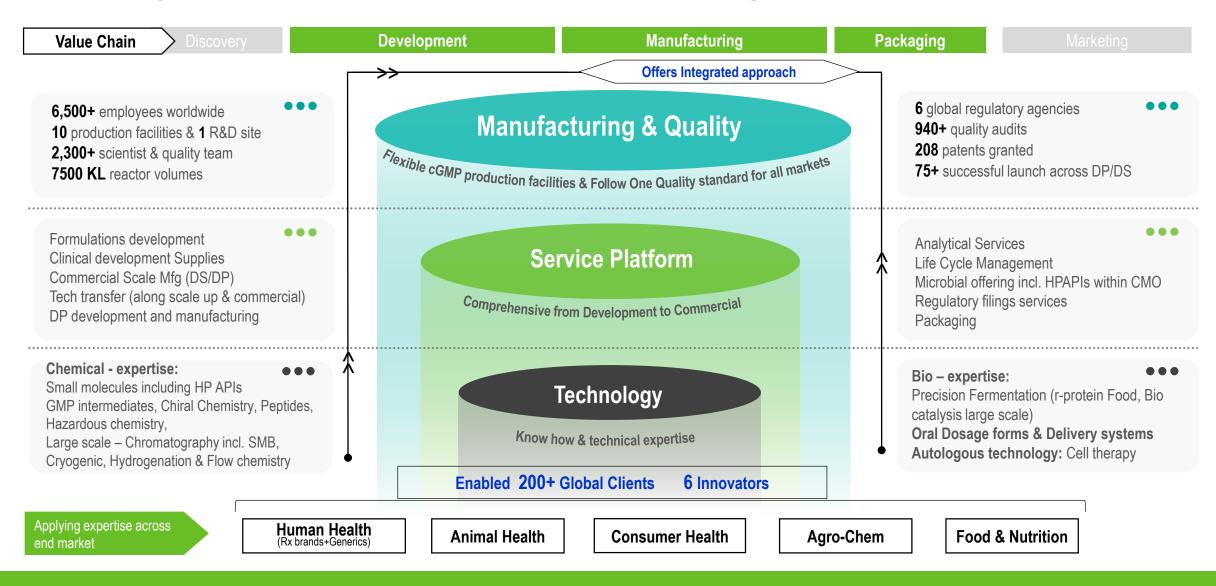


Remain committed to bring greater business resilience and create long-term shareholder value

* As on March 2023

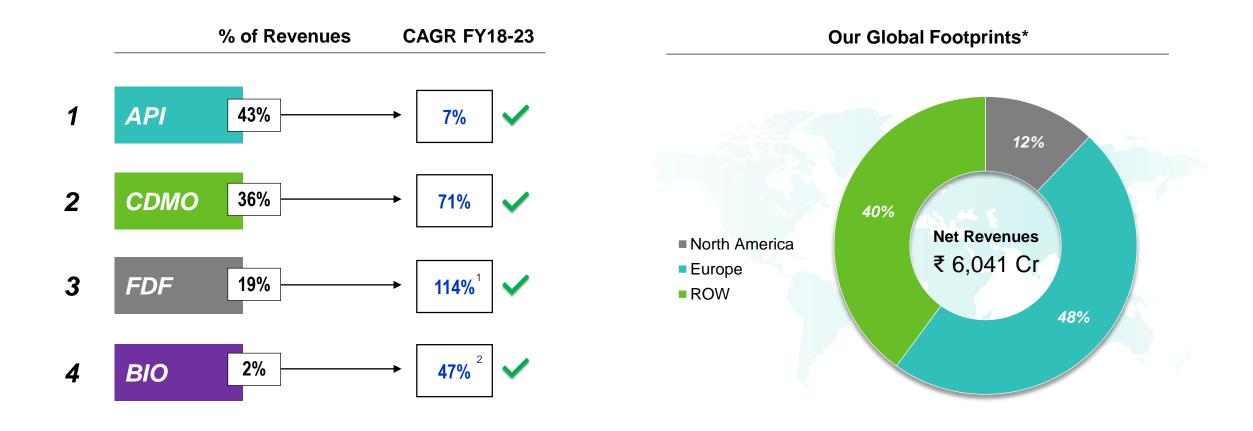


Harnessing operational excellence Across market segment



Making efficient use of technology platform and Manufacturing excellence in the target market

Our Business outcome – delivering strong growth momentum across divisions



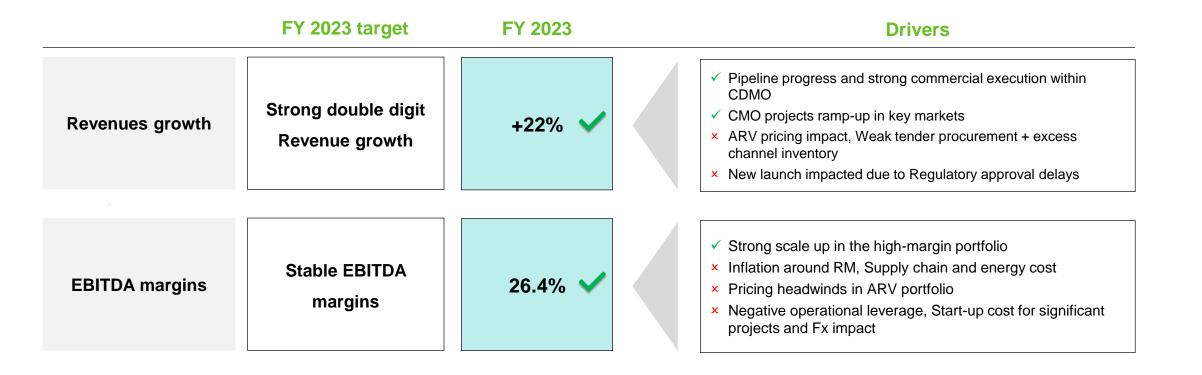
* Based on Geographical location of the Customer

¹ Based on FY19 since LL started realizing sales

² Based on FY21 annualized sales for Laurus Bio at the time of acquisition (Acq date: Feb 2021)

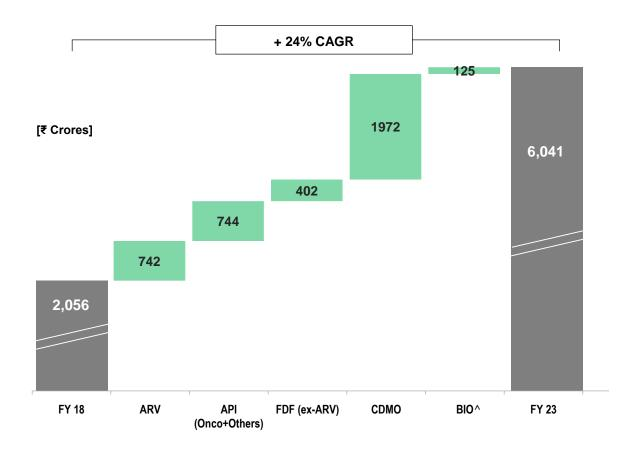
FY 2023: Updated Guidance achieved and Drivers

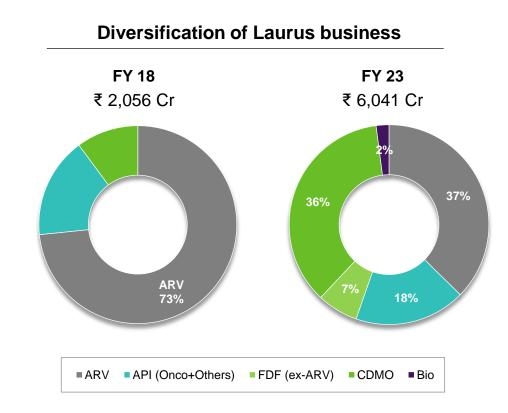
Revenue growth and margins were healthy





Broad and Diversified underlying business growth







^ Reflects revenues since Feb 2021, when we acquired Laurus Bio

ARV business impact Pricing led – Countermeasures to stablise business on track

Well positioned to stabilize ARV sales amidst ongoing challenges

3,296 API FDF 2,883 2.251 1.763 1,538 1,504 1,471 **FY17 FY18 FY19 FY20 FY21 FY22 FY23 25-30%** share maintained of 28.7M LMIC treatment \checkmark Wins Global Fund ARV tender for 2023-25 supplies ~ Due to the recent and unexpected volatility in ARV market, we decided to provide better insight on our Readiness around stabilizing ARV business and retaining Market leadership

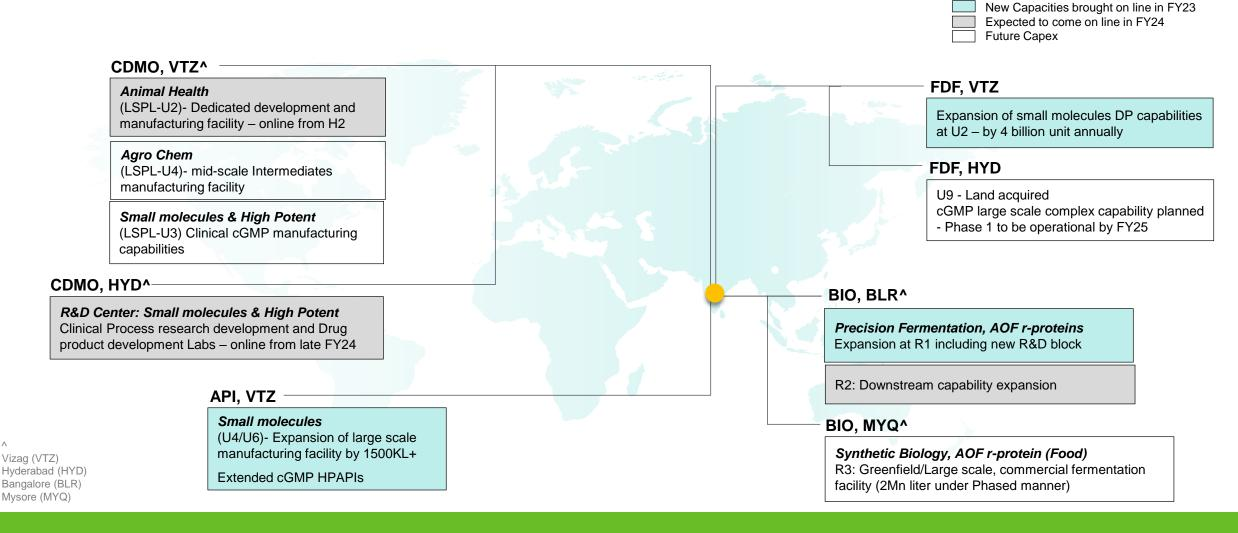
Positioned well across 1L treatment even if Regime shifts	 Better demand visibility in T,L,D¹ with LL approved with all global Clients New market opportunities explored with novel Pediatric ODF platform Filed complex Oral drug BETAF¹ combo (INSTI inhibitor) recently TAF filing under various stage of regulatory approval Access to South Africa in next tender cycle LA-CAB¹ Inj (PrEP and Treatment) project development initiated. As per CHAI 2022, CAB is not an optimal product in LMICs for several reasons & additional data generation critical to future rollout
Expansion in 2L portfolio	 LPV/r (approved & under scale-up), Working on Critical products like DRV/r for adults and pediatric use (partnered with CHAI) and ATV/r
Cost Improvements	 Procurement price reduction Continues Process improvement Program In house manufacturing of few key intermediates

2022/23 Negative impact due to severe price headwind. With near bottoming of excess inventory/Price and Underlying initiatives leads us to be confident to stabilize ARV business at LT average and improve profitability

¹ T:Tenofavir, L: Lamivudine, D: Dolutegravir, TAF: Tenofovir alafenamide fumarate, BETAF: Bictegravir/Emtricitabine/TAF, LA-CAB: Long acting Cabotegravir, LPV/r: Lopinavir/ritonavir, DRV/r: Darunavir/ritonavir, ATV/r: Atazanavir/ritonavir, LMIC: Low- and middle-income country



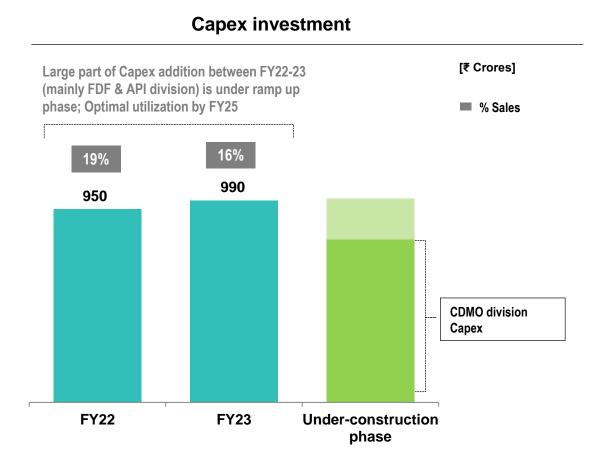
Growth Capex Projects update



Growth investments across focused & diversified project portfolio



Delivering on existing Capex projects to support Long-Term growth



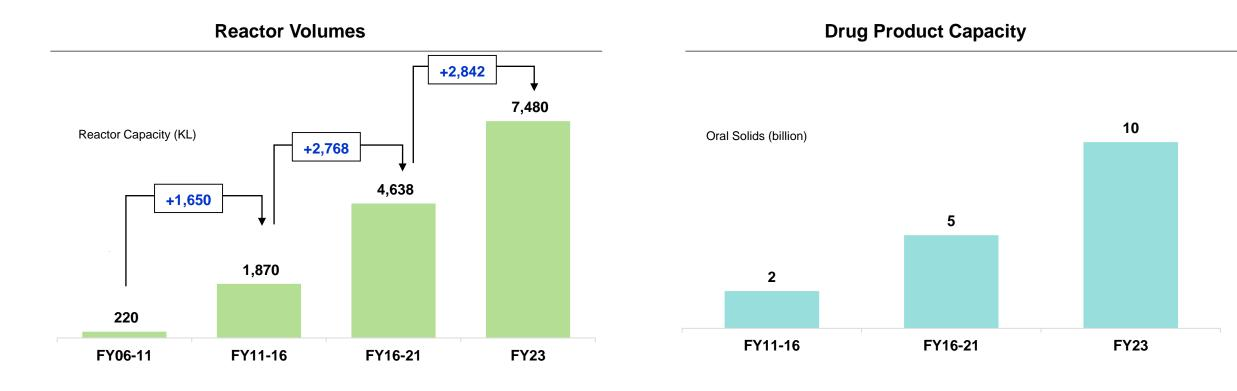
CDMO facility status (AH¹ & R&D site²)



 $^{1\,\&\,2}$ AH facility and CDMO state-of-art R&D center build up on track to operationalize in FY24



Commercial Capacity Progress




Uniquely positioned to meet growing global demand for DS and DP projects



Good progress on Emerging CAR-T technology

GMP CAR-T cell therapy facility (Navi-Mumbai)





ImmunoAct CGT pipeline

13

Drug	Indication	Ph I Ph II Ph III
HCAR-19	Adult- r/r ¹ Lymphoma/Leukemia	Ph II initiated
HCAR-19	Pediatric- r/r Lymphoma/Leukemia	Ph II initiated

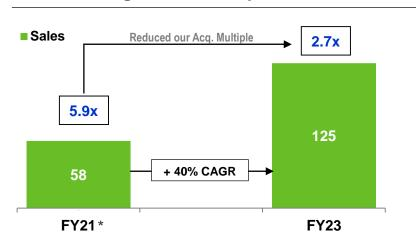
Our strategic collaboration with CGT platform Co. ImmunoACT making good progress

- Our investment supported establishing GMP facility for manufacturing CAR-T treatment in Navi Mumbai. Further we continue to enhance the capacity at this centre
- Fast tracking HCAR-19 India Ph II/III trials
- Allows Laurus to promote and participate in emerging CGT technology and India's first indigenously developed CAR-T
- Phase I data presented at ASH 2022 (Nov-2022) shows favourable balance of efficacy and toxicity with low grade CRS¹. Study conducted at Tata Memorial Hospital.
- 10 patients have been dosed under clinical trials (Ph II/III) for r/r Lymphoma / Leukemia by Mar 2023



¹ R/R=relapsed refractory; CRS=cytokine release syndrome; CAR T=chimeric antigen receptor T cells

Bio Update – Access to precision fermentation & biotechnology know-how



Accelerated growth in Bio-portfolio

Our Impact till date

15+ Countries served

14

Advantage created since acquisition

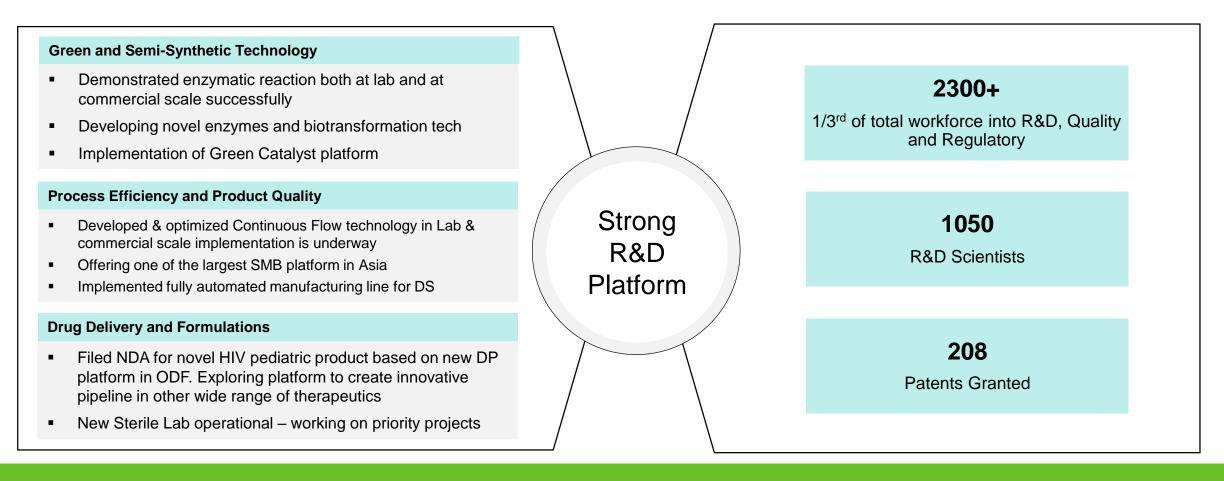
Expanded capabilities and Access new market opportunities	 Leveraged LL's Global Customer base for AOF and CDMO offerings Enhance technical expertise in enzymes and bio- catalysis and promoting their application in small molecule (clinical & commercial projects) Integrating Precision fermentation based solution. Accessing new markets by Extending integrated solutions offering in Food/Nutrition sector Pharma and Animal health Developing povel enzymes and biotrapsformation tech
	 Developing novel enzymes and biotransformation tech Boosting process efficiencies and reducing loss/waste
Commercial	 Increased Fermentation Capacity from 10KL to 180KL Established New R&D block in R1 facility, Downstream capability
Scale Bio manufacturing	 R3 – ~2Mn Ltr New commercial scale facility at designing stage (Synthetic Biology, AOF r-protein)



* Based on annualised sales for Laurus Bio at the time of acquisition (Acq date: Feb 2021)

70+ Global customers benefited with our AOF r-protein

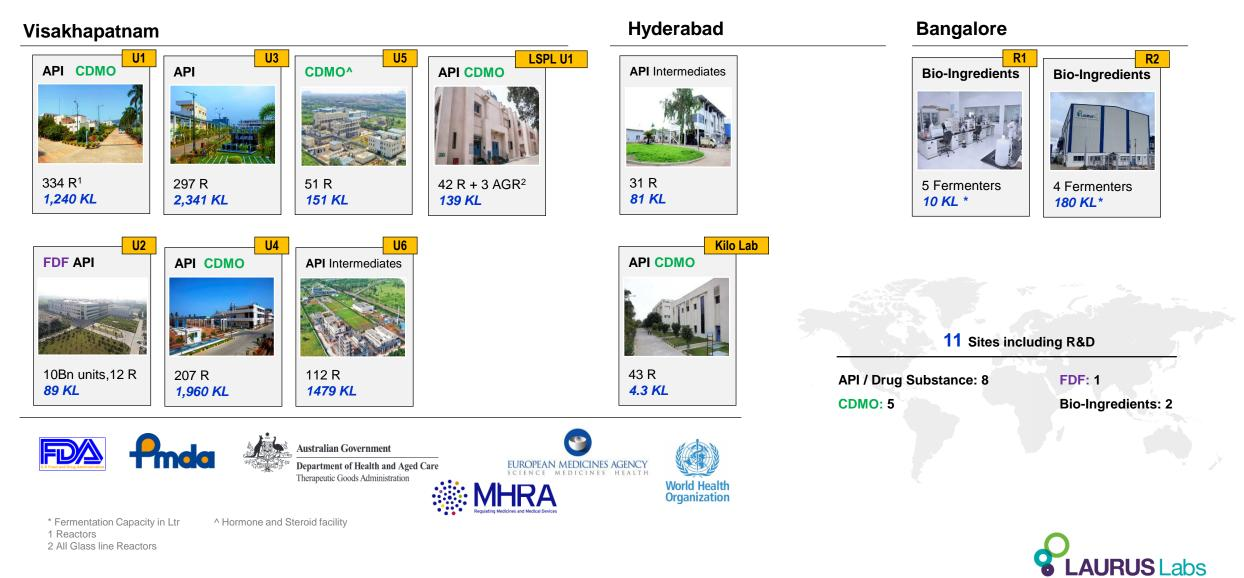
Strengthening R&D platform



Sustainably evolving R&D platform to stay ahead of industry challenges



Enabling Customers with Integrated manufacturing capabilities



Knowledge . Innovation . Excellence

Strong commitment to ESG practices

Sustainability Technologies	 Implementing Sustainability Management across key Sites and Invested into Green Chemistry Platforms Bio-enzyme catalysis Continuous Flow Chemistry
Accreditation & Progress	 Consecutive "BBB" rated by MSCI ESG Ratings in FY22 & 23 Upgrade in Dow Jones Sustainability Index (DJSI) 2022 Score by 30 points vs LY. Laurus performance improved across ESG metrics; E: 56% higher vs Industry Mean, S: 42% higher and G: 56% higher EcoVadis 'Silver' (Dec-22) awarded to key facility vs. 2020 Bronze Won Several Awards on EHS practices
On-Going	 Initiated new system certification ISO 50001:2018 across Co. Integrated Report release inline with BRSR by Jul-2023 Acquired 26% Stake in Ethan Energy to boost captive RE power Climate risk assessment study completed during FY23 and adaptable measures being worked out

ESG Focus on UN SDG Priorities



Recognition from ESG Rating agencies





2. Financial Overview



FY 2023 - Strong Operational results

Strong business fundamentals delivers robust Revenues growth

FY23 Consolidated Financials

[₹Crore]	FY23	FY22	Y-o-Y
Revenues	6,041	4,936	22%
Gross Margins	54.1%	55.6%	
EBITDA	1,594	1,436	11%
% to Revenues	26.4%	29.1%	
PBT	1,109	1,084	2%
Net Profit	790	828	-4%
EPS	14.6	15.4	-5%

	FY23	FY22	Y-o-Y
Operating Cash flow	994	911	9 %
Сарех	990	950	4%
Net Debt-to-EBITDA	1.21x	1.15x	5%
ROCE	23.1%	26.3%	-3.2%pts

Comments

- Delivers on updated guidance; with strong 22% growth in Revenues at ₹ 6,041
 Cr, and EBITDA of ₹ 1,594 Cr resulting in a healthy 26.4% margin
- Results mainly reflect significant performance in Non-ARV business, especially CDMO and API business which compensated for FDF decline
- Net Profit: ₹ 790 Cr, decreased by 4%, due to higher Opex and higher ETR¹ of 28%. FY24 ETR to be lower as we moved to new tax regime
- R&D Spent: ₹ 211 Cr (3.5% of revenues) and increased by 4%
- Significant cash generation (OCF +9%) despite higher start up cost for new capacities brought online & ETR offset by better NWC mgmt vs. sales growth
- Capex nearly in-line at 16% of sales; as we continue to deliver on key projects
- RoCE decline due to negative op. leverage & stronger capital deployment
- Leverage maintained; committed to strong B/S to support growth investments



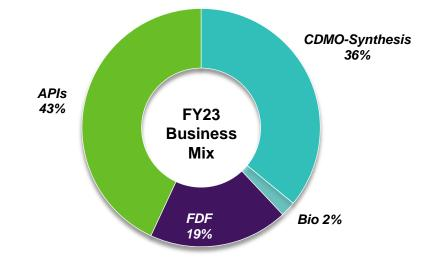
¹ FY23 ETR was higher due to the change in SEZ profits exemption limit u/s 10AA

FY23 – Business performance

Strong growth led by Non-ARV and CDMO segment

FY23 Segment Performance

[₹ Crore]	FY23	FY22	Y-o-Y
FDF	1,140	1,880	-39%
APIs	2,609	2,039	28 %
CDMO-Synthesis	2,167	917	136%
Bio	125	100	25%
Total Revenues	6,041	4,936	22%



Comments

Formulation (FDF)

- Declined by 39% due to less procurement from Global agencies and adverse pricing. However, ARV sales continues to recover against Q2FY23 lows
- Signed Supply agreement with Global Fund for ARV drugs for 2023-2025 period

APIs

- Overall growth of 28%; supported by growing CMO opportunities in high-growth APIs
- ARV API reported 21% growth and witnessed normalized sales

CDMO-Synthesis

- Banner year; clocking 136% growth; benefitted from scale execution with Big pharma in record time; Visibility for Laurus Labs to win more business from global clients is enhanced
- Baseline project revenues expected to accelerate and lead the upcoming growth Pipeline looks very encouraging with over 60 active projects
- Commercial GMP Mfg for Animal Health Contract to be Initiated from 2HFY24

Bio

- Strong rebound and recorded 25% growth in sales. Key portfolio driving includes AOF proteins and Growth factors
- Demonstrated enzymatic reaction both at lab and at commercial scale successfully
- Business working to expand their service offerings and manufacturing Capacity



FY 2023 – Financial Position

Strong balance sheet to support growth investments

FY23 Balance sheet

21

[₹Crore]	FY23	FY22	Y-o-Y
Net Fixed assets (incl. CWIP)	3,700	3,209	+491
Goodwill and Intangibles	259	257	+2
Net Working Capital (A+B-C)	2,554	2,238	+316
A. Inventories	1,685	1,760	
B. Receivables	1,580	1,354	
C. Payables	711	876	
Other assets & liabilities (current and non-current)*	-549	-696	+147
Cash and Cash Equivalents	46	75	-29
Equity	4,038	3,351	+687
Debt (current and non-current)	1,972	1,732	+240
Total Net Assets	6,010	5,083	+ 927

Increase in net fixed assets

 Increase mainly in property, plant and equipment towards capacity addition API and FDF business

Increase in net working capital

 Better NWC management compared to the Increase in the sales. Overall NWC Increase driven by higher accounts receivables and lower payables partially offset by decrease in Inventories

Increase/Decrease in Other assets & liabilities

Decrease led mainly in customer advances and capital creditors

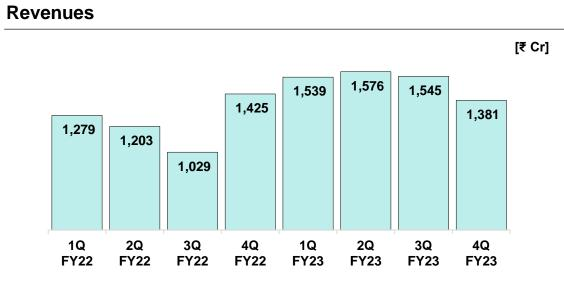
Increase in Net Debt

 Increase mainly on the long term debt to fund key growth projects across divisions. Working Capital loans largely stable

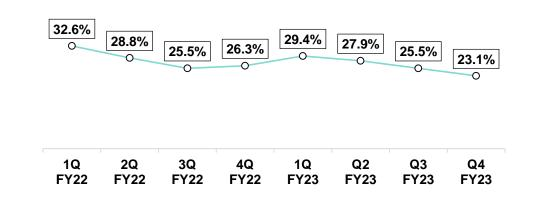


* Provisions, Lease liabilities, Advance from customers, Deferred income tax, accrued corporate tax, etc

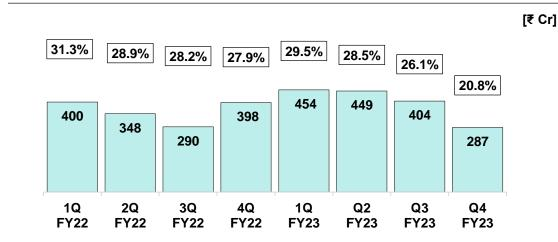
Summary Quarterly Performance



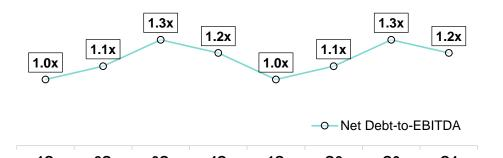
RoCE %



EBITDA & Margins %



Net Leverage







Financial Performance 4Q/FY23

4Q/FY23 Consolidated Financials

[₹Crore]	3Q/FY23	4Q/FY23	4Q/FY22	Y-o-Y	Q-0-Q
Revenues	1,545	1,381	1,425	-3%	-11%
Gross Margins	53.4%	49.7%	52.0%	-230bps	-370bps
EBITDA	404	287	398	-28%	-29%
% to Revenues	26.1%	20.8%	27.9%	-710bps	-530bps
PBT	278	147	302	-51%	-47%
Net Profit	203	103	230	-55%	-49%
% to Revenues	13.1%	7.5%	16.1%		
EPS	3.7	1.9	4.3	-56%	-49%

Comments

- Revenues: down 3% YoY due to lower sales particularly in CDMO-Synthesis and ARVs FDF
- Sequential recovery in ARVs FDF is in line though pricing remain depressed. API business saw healthy uptick both YoY and QoQ.
- Gross Margins: 49.7%, decreased by 230 bps YoY and decreased by 370 bps QoQ due to change in product mix
- EBITDA : ₹ 287 Cr, decreased by 28% YoY and decreased by 29 % QoQ
- EBITDA Margins : 20.8%, decreased YoY by 710 bps and decreased 530 bps QoQ
- Net Profits : ₹ 103 Cr, decreased 55% YoY and 49 % QoQ



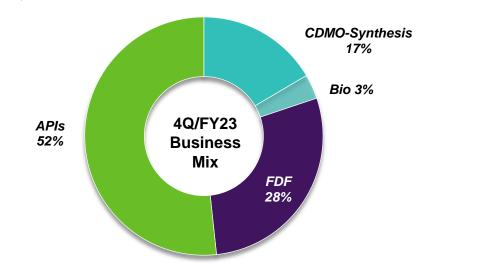
3. Business review & Strategy



Business Performance 4Q/FY23

4Q/FY23 Segment Performance

[₹ Crore]	3Q/FY23	4Q/FY23	4Q/FY22	Y-o-Y	Q-0-Q
FDF	249	393	491	-20%	58%
APIs	632	714	539	32%	13%
CDMO-Synthesis	642	228	360	-37%	-64%
Bio	22	46	35	31%	109%
Total Revenues	1,545	1,381	1,425	-3%	-11%



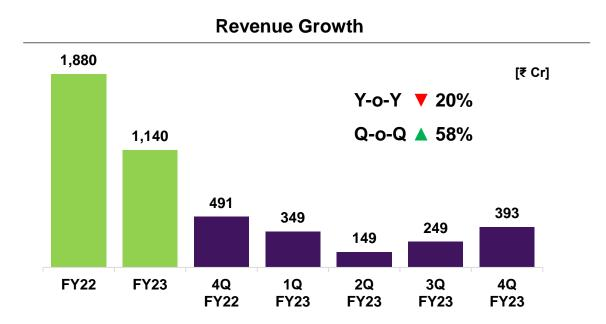
Comments

- Formulation (FDF): Sequential recovery in-line, however YoY declined 20% due to overall softness in ARV demand/weak price. Developed market growth remain stable with higher generic volumes
- APIs: All segment did well and reported strong +32% growth. Steady ramp-up continued in the Other API business (+38%) along with ARV APIs (+17%) and Oncology grew 82%
- Synthesis: Declined due to completion of the supplies related to large Purchase order in Dec'22. However, our Q4 Baseline business seeing healthy momentum overall and project pipeline continues to scale up. Expansion in integrated CDMO capabilities (incl. R&D center and Animal Health) on track to seize market opportunities
- Bio: Delivered strong recovery with +31% YoY growth (+109% QoQ). Driven by improvement in production downtime and traction in CDMO business. New site planned to strengthen Laurus capabilities in AOF proteins and Growth factors



Generic FDF

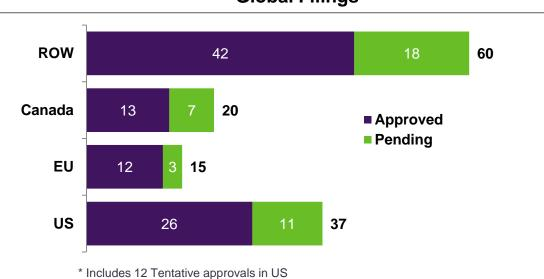
Continues to recover against Q2 lows



 Significant drop in ARV demand and price impacted FDF revenues by 39% during FY23. Nevertheless, segment continued to show strong rebound from Q2 lows. Developed market tracking strong sales growth with higher generic volumes

Comments

- Preferred supplier in Global Fund ARV tender (2023-2025) to begin from 1Q FY24
- Europe business expanding in FY 24 with higher volume of existing products.
- New approvals from North America will trigger further growth in FY24



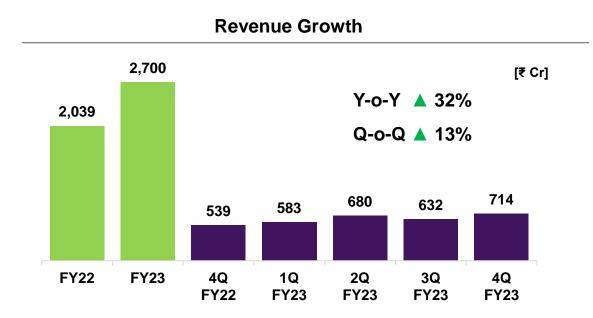
Global Filings

- Progress on Capacity expansion: Small molecules DP capabilities expansion at Unit 2 – by 4 billion unit annually/brought online during 2Q FY23 - Gradual production ramp-up expected
- FY23 Developed Market filings: 13 product dossiers were filed and a total of 11 approvals received (including Tentative approvals)
- During FY23, filed First New Drug Application (NDA) with the US FDA for Pediatric HIV based on ODF technology platform

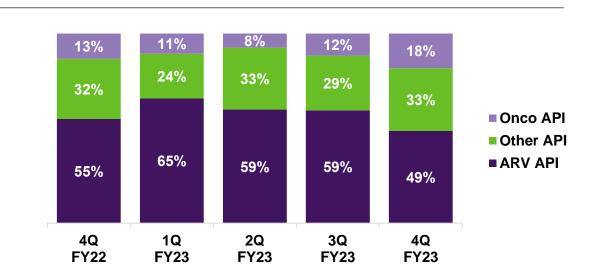


Generic APIs

Strong and All rounded growth; supported by continued CMO opportunities



- API business up 32% for the quarter, driven by good offtake across all segments. FY23 revenues + 28%
- Comments
- ARV business continues steady momentum and witnessed volume led improvement, growing +17% YoY and +21% in FY23
- Other APIs strong growth for Q4 and FY23 at +38% and +56% following ramp up in the new contract supplies



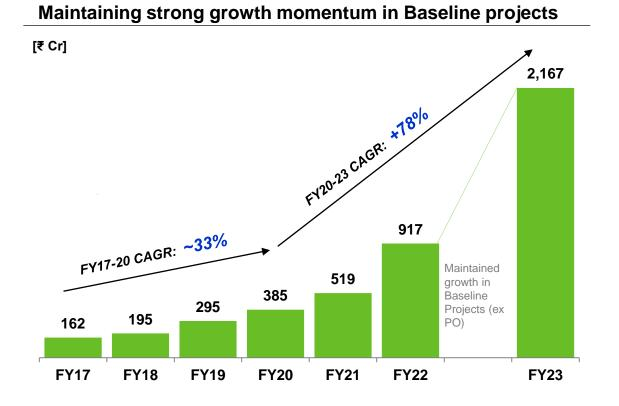
API Sales mix

 Oncology revenues witnessed strong increase of 82% during Q4 (+77% QoQ). FY23 reported steady 10% growth



CDMO – Synthesis

Accelerated growth on the back of Solid scientific and commercial execution



Successful project execution with Top MNC at incredible speed and scale in recent years have further Enhanced Laurus Lab's visibility of most comprehensive and enabling platform, allowing us to win more business from Global Clients

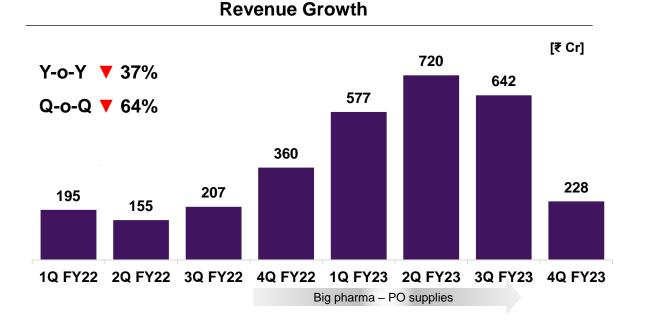
- CDMO in FY23 delivered robust growth driven by delivery of large purchase order and accelerated demand from existing and new clients
- New clinical projects executed with Big pharma client
- Baseline project continue to deliver growth despite of production capacity was diverted to large PO supplies
- End-to-end capabilities further enhanced to handle steroids, hormones, and High potent molecules



* Purchase Order (PO)

CDMO - Synthesis

Underlying demand trend in the Baseline projects stays robust



Comments

- Q4 Revenues decline due to PO supplies in the base year and completion of PO related material supplies in Dec'22
- Baseline projects continue to accelerate and expect to lead the upcoming growth, supported by solid outsourcing trend
- Strong and Wider Customer base across US, EU and Japan

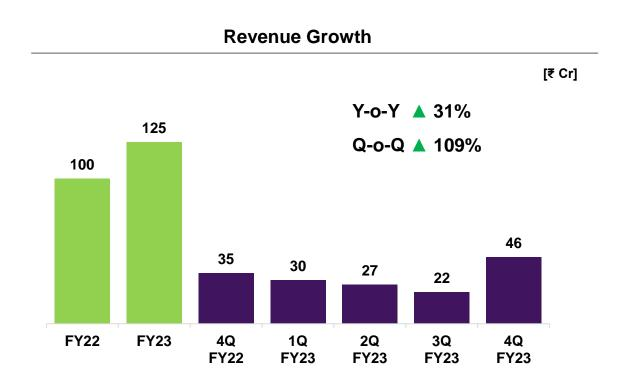
60+ active projects (Phase I, II and III + CMO). On-going supplies for 10 projects (4 API projects & several intermediates)

R&D center (FY24) & Commercial GMP Manufacturing for a Animal Health Contract to be Initiated from 2H



Laurus Bio - Bio business

Rebound; new capacities in ramp-up phase

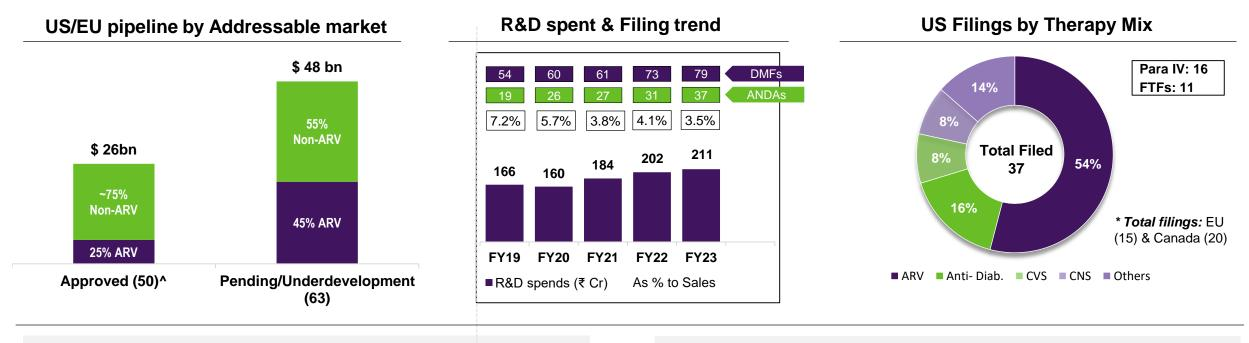


Comments

- Delivered solid recovery with +31% YoY growth and sequential +109% growth in Q4 sales of ₹ 46 cr. Overall FY23 grew +25%
- Driven by unprecedented growth in the CDMO business further boosted by improvement in production downtime
- New Capacity implemented at R2 in the ramp up phase and further expect debottlenecking to complete in next 3-4 months
- Enhanced technical expertise in bio-enzyme catalysis to promote application in small molecule commercial DS projects/explore new opportunities in Semi-synthetic biology
- New site R3 in design finalization phase Expect expansion in phased manner



R&D focus – strong product pipeline



- Continue to invest in Portfolio with Product Specific Approach (Complexity and Scale focus)
- Strengthened R&D pipeline with Addressable market at US\$ 48bn+ (>55% of opportunity in Non-ARVs space)
- Multiple First-to-file opportunities

- Diverse portfolio & pipeline including novel and 505b(2) products franchise (ARV, CV/D, CNS, GI)
- Progress on Developed Market pipeline FY23 Total # filings: 12 & Approval Received: 11 (incl. TAs) taking total filings to 72 till date
- Filing pace to pick-up in FY24 incl. few niche products



Robust Regulatory and Quality Foundation

Laurus Philosophy

"One Quality Standard for All Markets"					
Facility	Regulatory Certifications	Year started	Last US FDA – Inspection status	No of USFDA audits (since inception)	
Kilo Lab – R&D	USFDA, TGA, KFDA, PMDA, ANVISA Brazil	2008	2021 – USFDA	4	
Unit 1	USFDA, TGA, MHRA-UK, KFDA, WHO-Geneva, PMDA, NIP-Hungary, Russian GMP, Mexican, ANVISA	2008	2019 - EIR Received	6	
Unit 2	USFDA, BGV-Hamburg, WHO- Geneva, ZAZIBONA, Tanzania-FDA, NDA-Uganda, PMPB-Malawi, KENYA, MCAZ-Zimbabwe, JAZMP-Slovenia, Ethiopia-FDA, Kazakhstan, EMA	2016	2023 – Response Submitted	5	
Unit 3	USFDA, WHO-Geneva, NIP- Hungary, Russian GMP, Mexican, JAZMP-Slovenia, KFDA, ANVISA	2015	2019 – EIR received	4	
Unit 4	WHO-Geneva, USFDA & Mexican	2018	2019 – EIR received	1	
Unit 5	USFDA	2017	2022 – EIR received	1	
Unit 6	USFDA	2018	2018 – EIR received	1	
Sriam Labs	None	2018	Nil	Nil	
LSPL-1	None	2020	Nil	Nil	

Atus No of USFDA audits (since inception) 54 Total Regulatory Audits 940



- On-going improvement of our QMS and implementation across different functions, incl. R&D, Quality and Technical operations
- Over 40% rise in Customer audits vs. 2022 with c.150 Customer audits including Local WHO, ISO Surveillance and DCGI audits
- Submitted response to USFDA on Unit -2 Form-483 two observations (inspected between 6-10 Feb'23)



4. Outlook



Future Growth strategies to drive sustainable growth





FY 2024 : Sales outlook

Sales drivers



CDMO: Revenue expansion of base pipeline projects and 2H Animal health contract supplies kick-off

Generics¹: Growth in existing and new CMO contracts (Diabetic & CV portfolio) across key markets, Key product approvals and better visibility in ARV business

Bio: Ramp-up of new capacity implemented



Completion of Large order

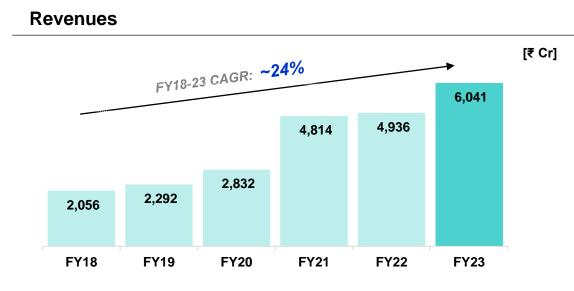
Pricing Headwinds in ARV APIs and FDF

Year of Consolidation

¹ Including API and Formulation



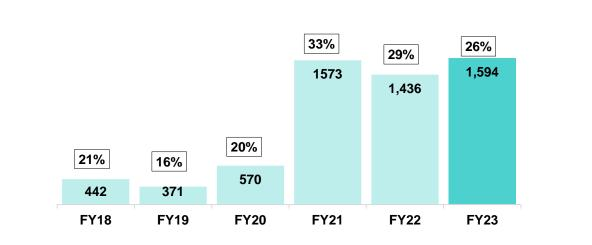
Highlights FY 2018-23 – Steady Improvement



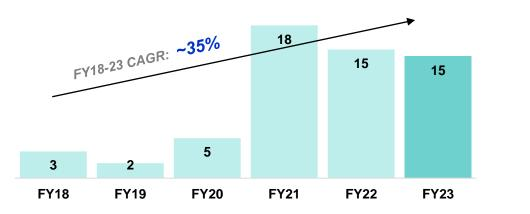
RoCE %



EBITDA & Margins %



EPS





Our Recognitions

- OSH India Award 2022 under the category Health and Safety Initiatives Unit-4
- CII Industrial Safety Excellence Award 2022 in recognition of Best EHS Innovative practices for Unit-6
- Fortune India Featured in Best CEOs of Year 2022
- AIMA Award Emerging Business Leader of the Year 2021
- Most Promising company of Year 2021 CNBC-TV18 Indian Business Leader Awards
- Business Today Best CEO of Year 2021
- E&Y, Entrepreneur of the Year 2021 Health Care and Life Sciences Segment
- ET Corporate Excellence Awards Emerging Company of Year 2021
- Business Person of the Year 2021 Awarded by Sakshi Excellence Awards
- India Pharma Leader Award 2020
- Golden Peacock Award For Excellence in Corporate Governance 2020

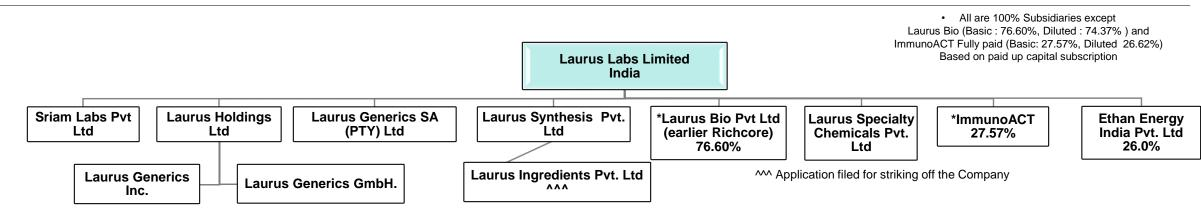




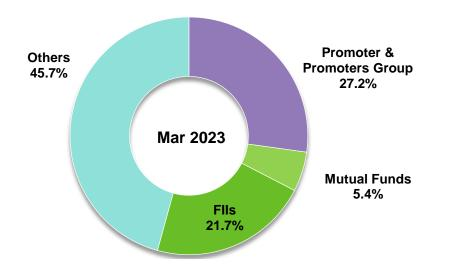


Corporate Structure and Shareholding Details





Shareholding Pattern



Top 5 Holders (Institution / Non-Promoter)	
Holders	Stake
New World Fund	5.3%
Amansa Holdings	4.2%
SmallCap World Fund	3.4%
LIC	2.7%
Vanguard	2.6%



Conference Call Details

Laurus Labs Results Conference Call to be held on Thursday, 27th April 2023 at 5:00 PM IST

Dial – In – Details

Universal Dial-In	+91 22 6280 1342
India Local access Number	+91 22 7115 8243
Singapore	800 101 2045
Hong Kong	800 964 448
USA	1 866 746 2133
UK	0 808 101 1573

Click below to Express Join with Diamond Pass

Click here to register



About Laurus Labs

Founded in 2005, Laurus Labs is a research-driven pharmaceutical and biotechnology company with an aim to improve the quality of life for millions around the world. We have a global leadership position in select Active Pharmaceutical Ingredients (APIs) including anti-retroviral, oncology drugs (incl High Potent APIs), Cardiovascular, and Gastro therapeutics. We also offer integrated CMO and Contract Development and Manufacturing Organization (CDMO) services to Global Innovators from Clinical phase drug development to commercial manufacturing.

We are passionate about continuous technological advances for Smart and Green chemistry skills to driven efficiencies and sustainable manufacturing backed by proven regulatory inspection and quality foundation. Laurus employs 6500+ people, including around 1050+ scientists at more than 11 facilities approved by global agencies USFDA, WHO-Geneva, Japan-PDMA, UK-MHRA, EMA, TGA etc. During FY2023 Laurus generated ₹ 6,041 crore in annual revenue and is listed on the BSE (Bombay Stock Exchange) and the NSE (National Stock Exchange) in India. Laurus' proactive stance to conduct business with utmost Transparency, Integrity and Respect for environment & communities have earned it a place in Governance benchmark, consistently Certified Great Place to Work and Rated "BBB" by leading MSCI ESG Ratings. Corporate Identification No: L24239AP2005PLC047518.

Investor relations contact

Vivek Kumar T: +91 040 6659 4366 E: investorrelations@lauruslabs.com

E: vivek k@lauruslabs.com

E: vivek.k@lauruslabs.com

For more information Please visit our website <u>www.lauruslabs.com</u>



Please consider the environment before printing this Presentation

